



ERO Enterprise Webinar

Application of the Registration Criteria for Category 2 Generator Owner and Generator Operator Inverter-Based Resources

March 3, 2025





NERC Antitrust Compliance Guidelines





Join at slido.com
with the code#2942388
and passcode IBRPractice
or Scan the QR Code.







Welcome and Opening Remarks

Jim Stuart – Director, Registration - NERC





- IBR Initiative Milestones and Workplan Overview
- Detailed Review of ERO Enterprise CMEP Practice Guide
 - Category 2 Generator Owner and Generator Operator Inverter-Based Resources
- Q&A





IBR Initiative Milestones/Workplan

Steven Masse – Principal Engineer, Registration - NERC



Registration of non-BES IBRs

- FERC Order on Registration of non-BES Inverter-Based Resources, Docket RD22-4-000 (Issued November 17, 2022)
 - Modify registration process within 12 months of Commission approval of the work plan (by May 2024)
 - Identify of owners and operators of IBRs that are connected to the Bulk Power System and that, in the aggregate, materially impact the reliable operation of the Bulk-Power System within 24 months of Commission approval of the work plan (by May 2025)
 - Complete registration of unregistered IBR owners and operators so they are required to comply with applicable Reliability Standards within 36 months of Commission approval of the work plan (by May 2026)
 - Submit Work Plan updates every 90 days





Phase 1: May 2023-May 2024

- Complete Rules of Procedure revisions and approvals
- Commence Category 2 GO and GOP candidate outreach and education (e.g., through trade organizations)

Phase 2: May 2024-May 2025

- Complete identification of Category 2 GO and GOP candidates
- Continue Category 2 GO and GOP candidate outreach and education (e.g., quarterly updates, webinars, workshops, etc.)

Phase 3: May 2025-May 2026

- Complete registration of Category 2
 GO and GOP candidates thereafter
 subject to applicable NERC
 Reliability Standards
- Conduct specific Category 2 GO and GOP outreach and education (e.g., quarterly updates, webinars, workshops, etc.)





- Revision to the NERC Registry Criteria for "Generator Owner" and "Generator
 Operator" to add a new category of owners and operators of unregistered bulk power
 system connected, non-BES IBRs
 - Appendix 5B, Statement of Compliance Registry Criteria
 - Appendix 2, Definitions used in the Rules of Procedure
- FERC approved these revisions on June 27, 2024





Generator Owner

The entity that:

- 1) owns and maintains generating Facility(ies) (Category 1 GO); or
- 2) owns and maintains non-BES inverter based generating resources that either have or contribute to an aggregate nameplate capacity of greater than or equal to 20 MVA, connected through a system designed primarily for delivering such capacity to a common point of connection at a voltage greater than or equal to 60 kV (Category 2 GO).





Generator Operator

The entity that:

- 1) operates generating Facility(ies) and performs the functions of supplying energy and Interconnected Operations Services (Category 1 GOP); or
- 2) operates non-BES inverter based generating resources that either have or contribute to an aggregate nameplate capacity of greater than or equal to 20 MVA, connected through a system designed primarily for delivering such capacity to a common point of connection at a voltage greater than or equal to 60 kV (Category 2 GOP).





- ERO Request for Information to registered Balancing Authorities and Transmission Owners
 - Completed on September 20, 2024
- IBRs identified per Workplan Update Submitted to FERC on 2/5/2025:

REGIONAL ENTITY	NUMBER OF IBRS	MVA
MRO	149	6,614
NPCC	75	2,422
ReliabilityFirst	100	4,194
SERC	175	10,473
Texas RE	41	2,167
WECC	323	12,915
TOTAL	863	38,785


^{*}The numbers in this table are subject to change based on further validation.

In Progress: Regional Requests for Information to the identified Category 2
 GO Candidates





Request For Information



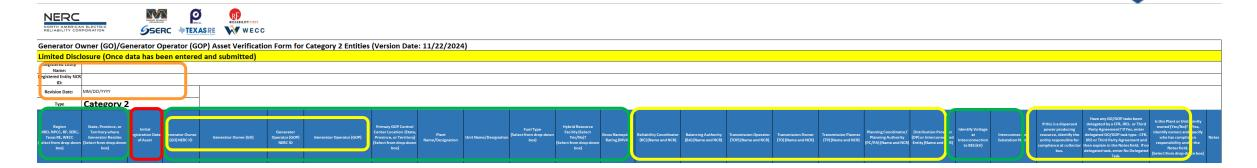
Regions Work Process

- Consistent process of collecting data
 - One line diagram(s)
 - Generator Operating Agreements or Third-Party Agreements
 - Generator Interconnection Agreements
- Ongoing since December 2024
- Requested information must be returned to the sending region within 45 days.





GO/GOP Asset Verification Spreadsheet Tab 4b Category 2 GO GOP Assets



Entity Information

- Registered Entity Name
- Registered Entity NCR ID
- Revision Date

Effective Date (Commercial Operations Date)

Relationships

- Functional Relationships
- Responsibilities
- JRO / CFR / Third-Party Agreements
- Ownership

Basic Registration Data

- Region
- GO / GOP / NCRs
- Plant / Location (Region / State) / Unit / Type / Size / Hybrid
- GOP Control Center Location
- Connection Voltage / Location
- Generator Lead Line











ERO Enterprise CMEP Practice Guide: Application of the Registry Criteria for Category 2 Generator Owner and Generator Operator Inverter-Based Resources Version 1: January 31, 2025

Peter Heidrich, Principal Advisor Registration & Certification, SERC





Practice Guide

- CMEP Practice Guides are developed solely by the ERO Enterprise to reflect the independent and objective judgment of ERO Enterprise staff
- Application of the Registration Criteria for Category 2 Generator Owner and Generator Operator Inverter-Based Resources
- Intended to provide guidance to ERO
 Enterprise staff to support the consistent application of the revised Registration
 Criteria thresholds for Category 2 Generator
 Owners and Generator Operators



This is a Compliance Monitoring and Enforcement Program (CMEP) Practice Guide. It is developed exclusively by the ERO Enterprise under its obligations for independence and objectivity. This CMEP Practice Guide is intended for use by ERO Enterprise Staff to support consistency as they perform CMEP activities. This CMEP Particle Guide is nonterin ability scales in provide transparent.

ERO Enterprise CMEP Practice Guide:

Application of the Registration Criteria for Category 2 Generator Owner and Generator Operator Inverter-Based Resources Version 1: January 31, 2025

Background

In support of successful implementation of and compliance with the North American Electric Reliability Corporation (NERC) Reliability Standards, the Electric Reliability Organization (ERO) Enterprise¹ adopted the Compliance Guidance Policy.² The Compliance Guidance Policy outlines the purpose, development, use, and maintenance of guidance for implementing Reliability Standards. According to the Compliance Guidance Policy, Compliance Guidance includes two types of guidance – Implementation Guidance and Compliance Monitoring and Enforcement Program (CMEP) Practice Guides.³

Purpose

As part of its Inverter-Based Resources (IBR) Strategy, NERC is dedicated to identifying and addressing challenges associated with inverter-based resources as the penetration of these resources continues to increase. An ERO analysis identified a reliability gap associated with the increasing integration of IBRs on the grid with a significant level of Bulk Power System (BPS) connected IBR owners and operators currently not meeting the criteria thresholds required to register with NERC, and, as such, not required to adhere to NERC Reliability Standards. In response, the Federal Energy Regulatory Commission (FERC) issued an order directing NERC to identify and register owners and operators of unregistered BPS connected IBRs that in aggregate have a material impact on BPS reliability. ⁴ Working closely with industry and stakeholders, NERC is executing a FERC-approved work plan to achieve the identification and registration directive by 2026.

The NERC Registry Criteria contained in the NERC Rules of Procedure (ROP), Appendix 5B, Statement of Compliance Registry Criteria⁵ was revised and approved by FERC on June 27, 2024.⁶ The revisions created changes to the Generator Owner (GO) and Generator Operator (GOP) functional criteria for which owners and operators of non-BES IBRs must register with NERC as GO Category 2 and GOP Category 2.⁷

RELIABILITY | RESILIENCE | SECURITY

¹ The ERO Enterprise consists of NERC and the six Regional Entities

² The ERO Enterprise Compliance Guidance Policy is located on the NERC website at:

https://www.nerc.com/pa/comp/guidance/Documents/Compliance%20Guidance%20Policy.

³ Implementation Guidance provides a means for Registered Entities to develop examples or approaches to illustrate how Registered Entitie could comply with a standard that are vetted by industry and endorsed by the ERO Enterprise. CMEP Practice Guides differ from Implementation Guidance in that they address how ERO Enterprise CMEP staff executes compliance monitoring and enforcement activities, rather than examples of how to implement the standard.

⁴ FERC Docket RD22-4-000

⁵ https://www.nerc.com/AboutNERC/Pages/Rules-of-Procedure.aspx

⁶ https://elibrary.ferc.gov/eLibrary/filelist?accession_number=20240627-3033&optimized=false

⁷ Note that the existing GO and GOP registration criteria specific to owners and operators of resources that meet the NERC definition of Bulk Electric System (BES) is unchanged but is now categorized as GO Category 1 and GOP Category 1.





- NERC Registry Criteria for Category 2 GOs and GOPs
- Principles of Application:
 - Bulk Electric System (BES) Definition and Hybrid Resource Guidance
 - Key Points: Evaluation of IBRs and Hybrid Resources
- Single Line Diagrams of IBR Configurations:
 - Solar PV and BESS (non-BES IBR Category 2)
 - Solar PV, BESS and/or Wind (non-BES IBR Category 2)
 - Non-BES IBR Ownership Principles
 - Non-BES IBR Aggregation Principles
 - Synchronous Generation and IBRs





- Bulk Electric System (BES) Definition and Hybrid Resource Guidance
 - Facilities should first be evaluated based on the criteria established by the <u>BES Definition</u> and the principles demonstrated in the <u>ERO Enterprise CMEP Practice Guide: Application of the Bulk Electric System Definition to Battery Energy Storage Systems and Hybrid Resources.
 </u>
- Application of the Category 2 GO and GOP Criteria is similar to the application of the BES Inclusion I4 for BES dispersed power producing resources, EXCEPT:
 - Lower aggregate nameplate capacity (=> 20 MVA) and connection voltage (=> 60 kV).
 - Limited to IBRs (ie: solar PV, battery storage, wind generation (type 3 or 4))
 - Hybrids cannot aggregate with non-IBR / synchronous resources





Key Points: Evaluation of non-BES IBRs and Hybrid Resources

- Non-BES IBRs are connected at a common point of connection of 60 kV or above
- Gross nameplate capacity refers to the apparent power rating (MVA)
- In the determination of gross aggregate nameplate capacity
 - The apparent power rating of the inverter(s) should be used
 - Operational modes or limitations are not considered
 - Reactive resources (dynamic or static devices) are not included
- Ownership of the resource(s) is not considered.





NERC Registration Considerations

- The owners of resources that meet the Registry Criteria for non-BES IBRs are required to register, per the NERC ROP, for the GO Category 2 function, even if there are multiple resources with more than one owner. The owner of each resource is required to register if the aggregate nameplate capacity is greater than or equal to 20 MVA that is connected at a common point of connection to the BPS at a voltage of greater than or equal to 60 kV.
- Likewise, the operator of the GO Category 2 resource is required to register as a GOP Category 2 or designate another entity that would then be required to register as a GOP Category 2.





Attachments: Single Line Diagrams of IBR Configurations

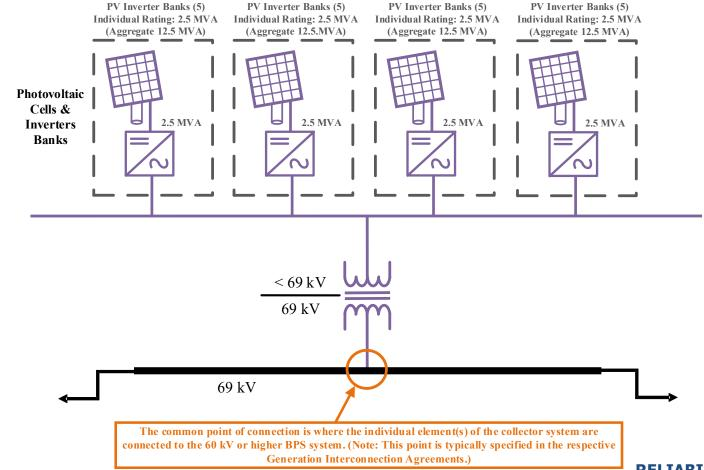
- Key to figure color coding and annotation:
 - Blue indicates that an Element is included in the BES.
 - Purple indicates non-BES IBRs that meet the GO Category 2 criteria.
 - Green indicates that an Element is NOT included in the BES and/or non-BES IBRs that do NOT meet the GO Category 2 criteria.
 - Orange indicates 'points of connection'
 - Black indicates Elements/elements that are not evaluated based on the GO Category 2 criteria.
- * Reactive Resources (static or dynamic devices) are depicted as capacitors to simplify the figures. Reactive Resources <u>do not</u> contribute to the generation site's gross aggregate nameplate capacity.



Solar PV (Category 2)

Photovoltaic (Solar) generation resource and substation design with a gross aggregate nameplate capacity of ≥ 20 MVA (Actual: 50 MVA). By application of Generator Owner (GO) and Generator Operator (GOP) functional type definitions (i.e., Category 2 Criteria) the Owner and Operator of the solar generation resource (Photovoltaic Cells & the associated Inverter Banks) are candidates for registration as a Category 2 GO and/or GOP.

Purple identifies the non-BES IBRs that either have or contribute to an aggregate nameplate capacity of greater than or equal to 20 MVA, connected through a system designed primarily for delivering such capacity to a common point of connection at a voltage greater than or equal to 60 kV.



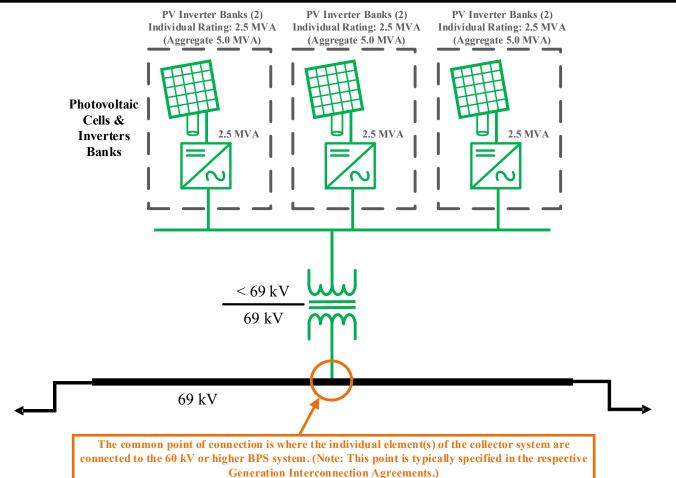




Solar PV (non-Category 2)

Photovoltaic (Solar) generation resource and substation design with a gross aggregate nameplate capacity of < 20 MVA (Actual: 15 MVA). By application of Generator Owner (GO) and Generator Operator (GOP) functional type definitions (i.e., Category 2 Criteria) the Owner and Operator of the solar generation resource (Photovoltaic Cells & the associated Inverter Banks) are NOT candidates for registration as a Category 2 GO and/or GOP.

Green identifies the non-BES IBRs that do NOT have or contribute to an aggregate nameplate capacity of greater than or equal to 20 MVA, connected through a system designed primarily for delivering such capacity to a common point of connection at a voltage greater than or equal to 60 kV.



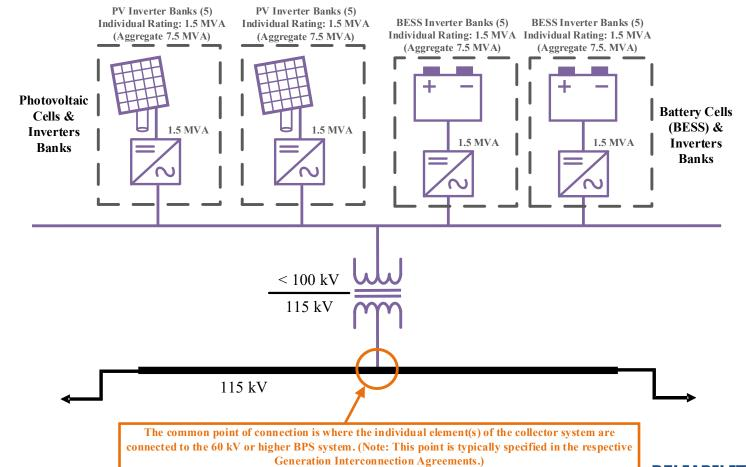




Solar PV & BESS (Category 2)

Hybrid generation resource and substation design with a gross aggregate nameplate capacity of ≥ 20 MVA (Actual: PV (15 MVA) + BESS (15 MVA) = 30 MVA). By application of Generator Owner (GO) and Generator Operator (GOP) functional type definitions (i.e., Category 2 Criteria) the Owner and Operator of the hybrid generation resource (Photovoltaic Cells & the associated Inverter Banks and the Battery Cells (BESS) & associated Inverter Banks) are candidates for registration as a Category 2 GO and/or GOP.

Purple identifies the non-BES IBRs that either have or contribute to an aggregate nameplate capacity of greater than or equal to 20 MVA, connected through a system designed primarily for delivering such capacity to a common point of connection at a voltage greater than or equal to 60 kV.





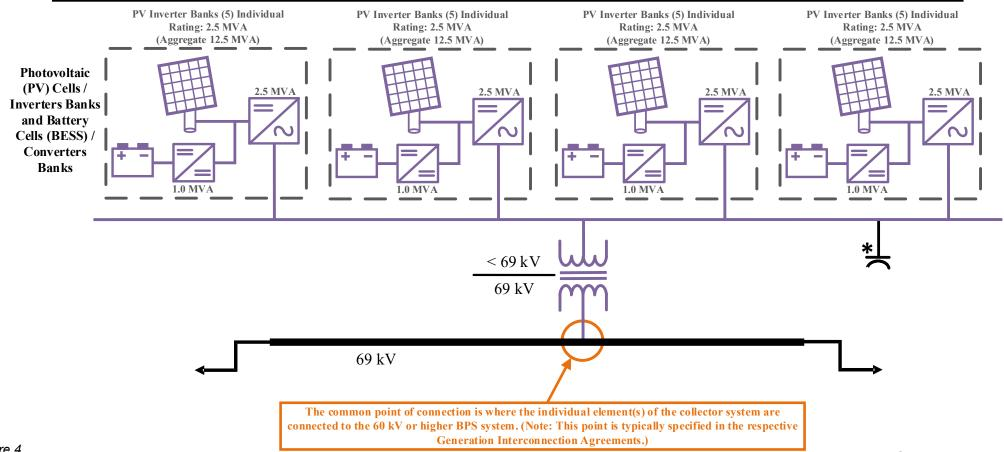


Solar PV & BESS (DC Coupled) (Category 2)

Hybrid generation resource and substation design with a gross aggregate nameplate capacity of ≥ 20 MVA (Actual: PV 50 MVA). By application of Generator Owner (GO) and Generator Operator (GOP) functional type definitions (i.e., Category 2 Criteria) the Owner and Operator of the Photovoltaic Cells & the associated Inverter Banks and the Battery Cells (BESS) & associated Converter Banks are candidates for registration as a Category 2 GO and/or GOP.

Note: The gross aggregate nameplate rating of the DC/DC Converters (BESS generator units) does not contribute to the gross aggregate rating of the hybrid generation site due to the DC coupling with the PV Cells / Inverter Banks.

Purple identifies the non-BES IBRs that either have or contribute to an aggregate nameplate capacity of greater than or equal to 20 MVA, connected through a system designed primarily for delivering such capacity to a common point of connection at a voltage greater than or equal to 60 kV.





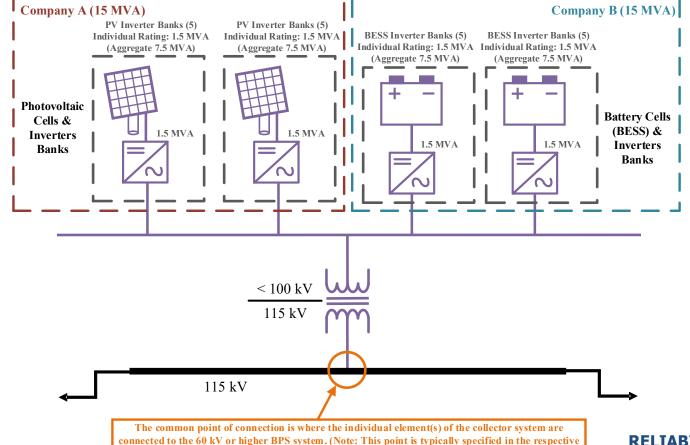


Solar PV (Company A) & BESS (Company B) (Category 2)

Hybrid generation resource and substation design with a gross aggregate nameplate capacity of ≥ 20 MVA (Actual: PV (15 MVA) + BESS (15 MVA) = 30 MVA). By application of Generator Owner (GO) and Generator Operator (GOP) functional type definitions (i.e., Category 2 Criteria) the Owners and Operators (i.e., Company A and Company B) of the hybrid generation resource (Photovoltaic Cells & the associated Inverter Banks and the Battery Cells (BESS) & associated Inverter Banks) are candidates for registration as a Category 2 GO and/or GOP.

Purple identifies the non-BES IBRs that either have or contribute to an aggregate nameplate capacity of greater than or equal to 20 MVA, connected through a system designed primarily for delivering such capacity to a common point of connection at a voltage greater than or equal to 60 kV.

(Note: This diagram was developed to emphasize that ownership or operational responsibilities do not impact the application of the Gross Aggregate
Nameplate Capacity provision in the GO and GOP Category 2 Registration Criteria.)



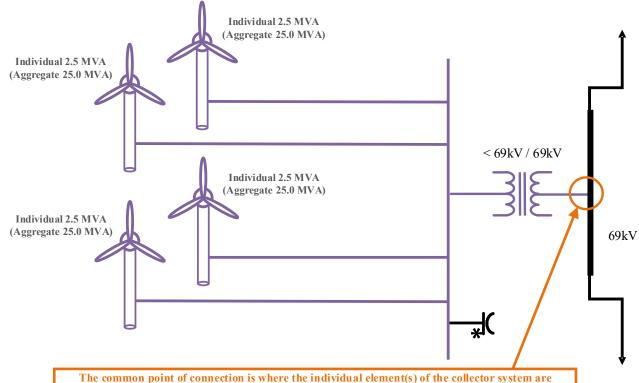
Generation Interconnection Agreements.)



Wind Turbine generation resource and substation design with a gross aggregate nameplate capacity of ≥ 20 MVA (Actual: 100 MVA). By application of Generator Owner (GO) and Generator Operator (GOP) functional type definitions (i.e., Category 2 Criteria) the Owner and Operator of the wind turbine generation resource (Wind Turbines (Type 3 and/or 4) & the associated Inverter Banks) are candidates for registration as a Category 2 GO and/or GOP.

Purple identifies the non-BES IBRs that either have or contribute to an aggregate nameplate capacity of greater than or equal to 20 MVA, connected through a system designed primarily for delivering such capacity to a common point of connection at a voltage greater than or equal to 60 kV.

Wind Turbines Generator Strings: Wind Turbine Generators (10) Individual Rating: 2.5 MVA





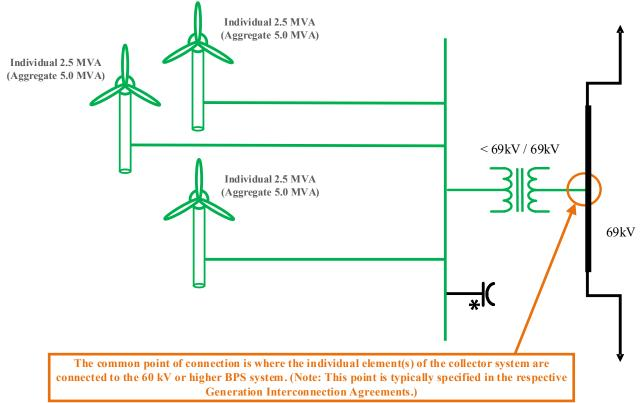


Wind (non-Category 2)

Wind Turbine generation resource and substation design with a gross aggregate nameplate capacity of < 20 MVA (Actual: 15 MVA). By application of Generator Owner (GO) and Generator Operator (GOP) functional type definitions (i.e., Category 2 Criteria) the Owner and Operator of the wind turbine generation resource (Wind Turbines (Type 3 and/or 4) & the associated Inverter Banks) are NOT candidates for registration as a Category 2 GO and/or GOP.

Green identifies the non-BES IBRs that do NOT have or contribute to an aggregate nameplate capacity of greater than or equal to 20 MVA, connected through a system designed primarily for delivering such capacity to a common point of connection at a voltage greater than or equal to 60 kV.

Wind Turbines Generator Strings: Wind Turbine Generators (2) Individual Rating: 2.5 MVA



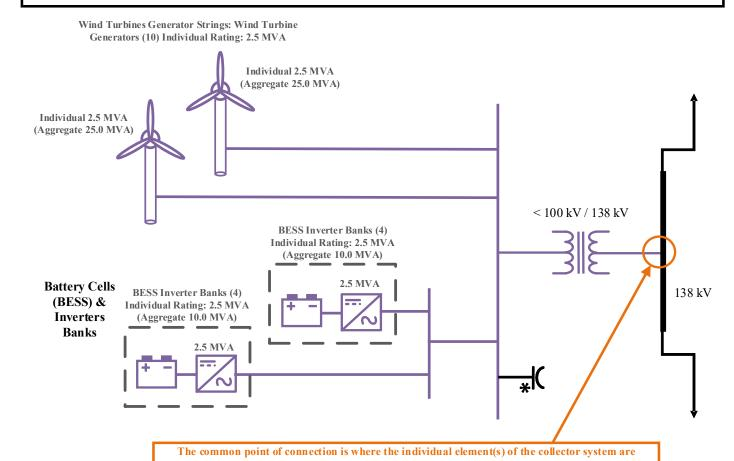




Wind & BESS (Category 2)

Hybrid generation resource and substation design with a gross aggregate nameplate capacity of ≥ 20 MVA (Actual: Wind (50 MVA) + BESS (20 MVA) = 70 MVA). By application of Generator Owner (GO) and Generator Operator (GOP) functional type definitions (i.e., Category 2 Criteria) the Owner and Operator of the hybrid generation resource (Wind Turbines (Type 3 and/or 4) & the associated Inverter Banks and the Battery Cells (BESS) & associated Inverter Banks) are candidates for registration as a Category 2 GO and/or GOP.

Purple identifies the non-BES IBRs that either have or contribute to an aggregate nameplate capacity of greater than or equal to 20 MVA, connected through a system designed primarily for delivering such capacity to a common point of connection at a voltage greater than or egual to 60 kV.



Generation Interconnection Agreements.)



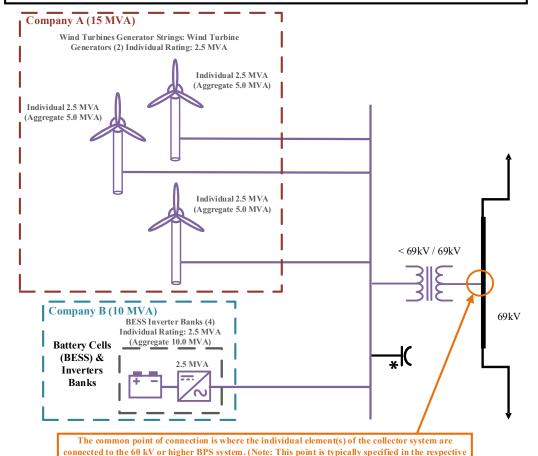


Wind (Company) & BESS (Company B)(Category 2)

Hybrid generation resource and substation design with a gross aggregate nameplate capacity of ≥ 20 MVA (Actual: Wind (15 MVA) + BESS (10 MVA) = 25 MVA). By application of Generator Owner (GO) and Generator Operator (GOP) functional type definitions (i.e., Category 2 Criteria) the Owners and Operators (i.e., Company A and Company B) of the hybrid generation resource (Wind Turbines (Type 3 and/or 4) & the associated Inverter Banks and the Battery Cells (BESS) & associated Inverter Banks) are candidates for registration as a Category 2 GO and/or GOP.

Purple identifies the non-BES IBRs that either have or contribute to an aggregate nameplate capacity of greater than or equal to 20 MVA, connected through a system designed primarily for delivering such capacity to a common point of connection at a voltage greater than or equal to 60 kV.

(Note: This diagram was developed to emphasize that ownership or operational responsibilities do not impact the application of the Gross Aggregate Nameplate Capacity provision in the GO and GOP Category 2 Registration Criteria.)



Generation Interconnection Agreements.)





Synchronous Generation (BES) & BESS (Category 2)

Hybrid generation resource and substation design with a gross aggregate nameplate capacity of < 75 MVA (Actual: Synchronous (50 MVA) + BESS (20 MVA) = 70 MVA).

By application of 'gross individual nameplate rating' provision in Inclusion I2 the synchronous generators, including the generator terminals through the high-side of the step-up transformers, are included in the BES.

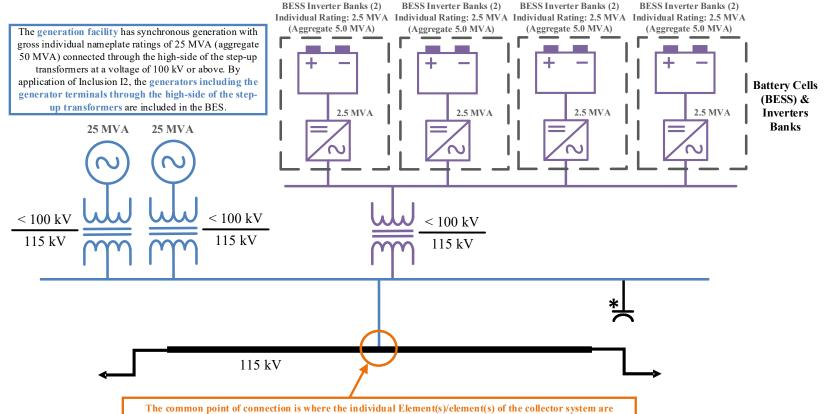
By application of 'gross aggregate nameplate rating' provision in Inclusion I2 and I4 the Battery Cells (BESS) & associated Inverter Banks are excluded from the BES.

By application of Generator Owner (GO) and Generator Operator (GOP) functional type definitions (i.e., Category 2 Criteria) the Owner and Operator of the Battery Cells (BESS) & associated

Inverter Banks are candidates for registration as a Category 2 GO and/or GOP.

Blue identifies BES synchronous generators, including the generator terminals through the high-side of the step-up transformers, and the BES Elements to the common point of connection.

Purple identifies the non-BES IBRs that have or contribute to an aggregate nameplate capacity of greater than or equal to 20 MVA, connected through a system designed primarily for delivering such capacity to a common point of connection at a voltage greater than or equal to 60 kV.



connected to the 60 kV or higher BPS system. (Note: This point is typically specified in the respective Generation

Interconnection Agreements.)





Synchronous Generation (non-BES) & Solar PV (non-Category 2)

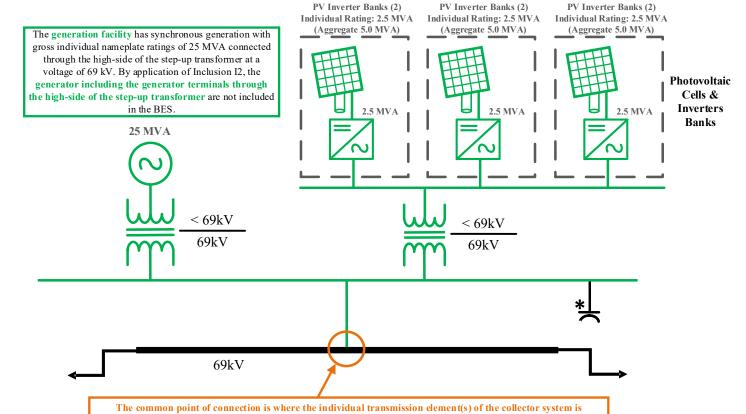
Hybrid generation resource and substation design with a gross aggregate nameplate capacity of < 75 MVA (Actual: Synchronous (25 MVA) + PV (15 MVA) = 40 MVA). By application of 'gross individual nameplate rating' provision in Inclusion I2 the synchronous generator, including the generator terminals through the high-side of the step-up transformers, are excluded from the BES.

By application of Inclusion I2 and I4 the Photovoltaic Cells & the associated Inverter Banks (solar generator units) are excluded from the BES.

By application of 'gross aggregate nameplate capacity' provision in Inclusion I2 and I4 the synchronous generator and the Photovoltaic Cells & the associated Inverter Banks are excluded from the BES.

By application of Generator Owner (GO) and Generator Operator (GOP) functional type definitions (i.e., Category 2 Criteria) the Owner and Operator of the Photovoltaic Cells & the associated Inverter Banks are NOT candidates for registration as a Category 2 GO and/or GOP.

Green identifies the non-BES synchronous generator, including the generator terminals through the high-side of the step-up transformer, and the non-BES Elements to the common point of connection and the non-BES IBRs that do NOT have or contribute to an aggregate nameplate capacity of greater than or equal to 20 MVA, connected through a system designed primarily for delivering such capacity to a common point of connection at a voltage greater than or equal to 60 kV.



connected to the 60 kV or higher BPS system. (Note: This point is typically specified in the respective Generator Interconnection Agreements.)





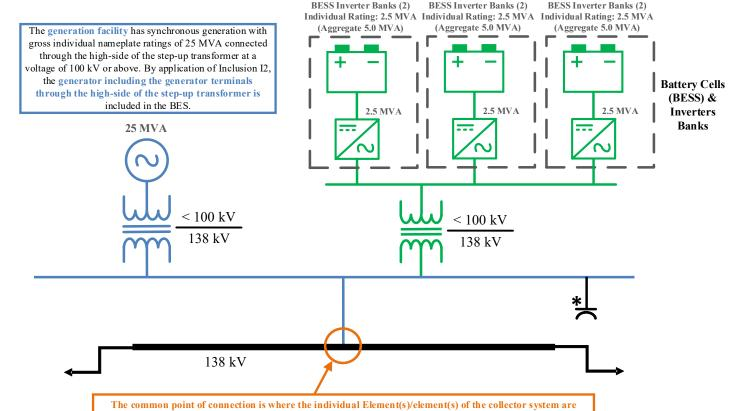
Synchronous Generation (BES) & BESS (non-Category 2)

Hybrid generation resource and substation design with a gross aggregate nameplate capacity of < 75 MVA (Actual: Synchronous (25 MVA) + BESS (15 MVA) = 40 MVA). By application of 'gross individual nameplate rating' provision in Inclusion I2 the synchronous generator, including the generator terminals through the high-side of the step-up transformer, is included in the BES.

By application of 'gross aggregate nameplate capacity' provision in Inclusion 12 and 14 the Battery Cells (BESS) & associated Inverter Banks are excluded from the BES. By application of Generator Owner (GO) and Generator Operator (GOP) functional type definitions (i.e., Category 2 Criteria) the Owner and Operator of the Battery Cells (BESS) & associated Inverter Banks are NOT candidates for registration as a Category 2 GO and/or GOP.

Blue identifies the BES synchronous generator, including the generator terminals through the high-side of the step-up transformer, and the BES Elements to the common point of connection.

Green identifies the non-BES IBRs that do NOT have or contribute to an aggregate nameplate capacity of greater than or equal to 20 MVA, connected through a system designed primarily for delivering such capacity to a common point of connection at a voltage greater than or equal to 60 kV.



connected to the 60 kV or higher BPS system. (Note: This point is typically specified in the respective Generation Interconnection Agreements.)





Synchronous Generation (non-BES) & BESS (Category 2)

Hybrid generation resource and substation design with a gross aggregate nameplate capacity of < 75 MVA (Actual: Synchronous (25 MVA) + BESS (25 MVA) = 50 MVA).

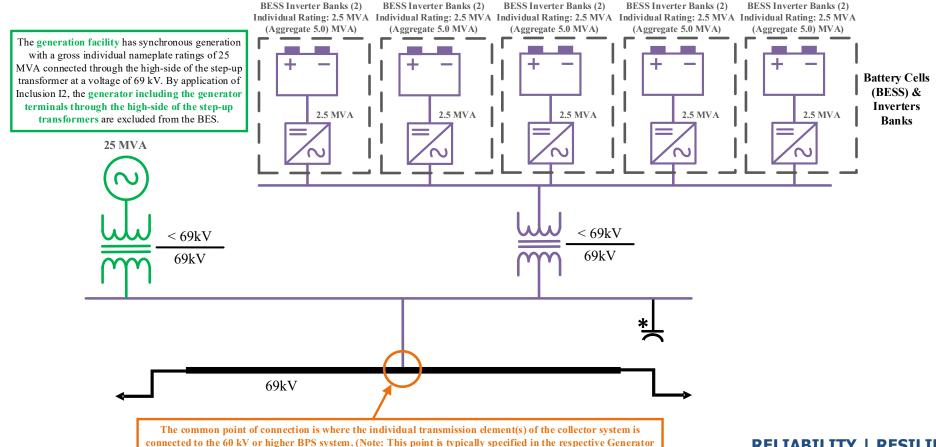
By application of Inclusion I2 the synchronous generator, including the generator terminals through the high-side of the step-up transformer, is excluded from the BES.

By application of 'gross aggregate nameplate capacity' provision in Inclusion I2 and I4 the Battery Cells (BESS) & associated Inverter Banks are excluded from the BES.

By application of Generator Owner (GO) and Generator Operator (GOP) functional type definitions (i.e., Category 2 Criteria) the Owner and Operator of the Battery Cells (BESS) & associated Inverter Banks are candidates for registration as a Category 2 GO and/or GOP.

Green identifies non-BES synchronous generators, including the generator terminals through the high-side of the step-up transformer(s).

Purple identifies the non-BES IBRs that have or contribute to an aggregate nameplate capacity of greater than or equal to 20 MVA, connected through a system designed primarily for delivering such capacity to a common point of connection at a voltage greater than or equal to 60 kV.



Interconnection Agreements.)



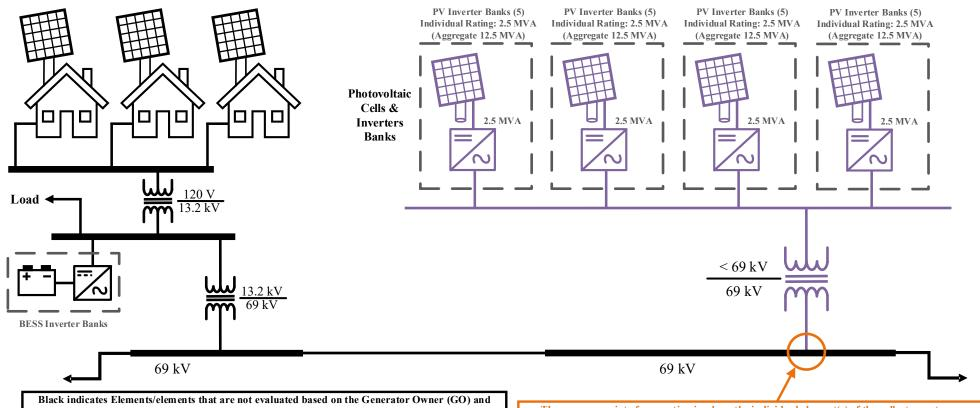


Solar PV (Category 2) – Aggregation Example

Photovoltaic (Solar) generation resource and substation design with a gross aggregate nameplate capacity of > 20 MVA (Actual: 50 MVA). By application of Generator Owner (GO) and Generator Operator (GOP) function type definitions (i.e., Category 2 Criteria) the Owner and Operator of the Photovoltaic Cells & the associated Inverter Banks are candidates for registration as a Category 2 GO and/or GOP.

Purple identifies the non-BES IBRs that either have or contribute to an aggregate nameplate capacity of greater than or equal to 20 MVA, connected through a system designed primarily for delivering such capacity to a common point of connection at a voltage greater than or equal to 60 kV.

(Note: This diagram was developed to emphasize that generation interconnection facilities operated at < 60 kV that serve a dual purpose of aggregating generation and serving Load, do not impact the application of the gross aggregate nameplate capacity provision in the GO and GOP Category 2 Registration Criteria.)



Generator Operator (GOP) Category 2 Registration Criteria.

The generation interconnection facilities at the < 60 kV (Actual: 13.2 kV) voltage level serve a dual purpose of aggregating generation and serving Load. Therefore the generation resources (Photovoltaic Cells & the associated Inverter Banks (roof-top solar generator units) and the Battery Cells & associated Inverter Banks (BESS generator units)) are NOT included in the aggregation of the Category 2 non-BES Inverter Based Generating Resources.

The common point of connection is where the individual element(s) of the collector system are connected to the 60 kV or higher BPS system. (Note: This point is typically specified in the respective **Generation Interconnection Agreements.)**







Questions and Answers



Join at slido.com
with the code#2942388
and passcode IBRPractice
or Scan the QR Code.







Closing Remarks

RELIABILITY | RESILIENCE | SECURITY